## Friends and Family Test Results – March 2016 The Bovey Tracey and Chudleigh Practice

Don't know
Extremely unlikely
Unlikely
Likely
Extremely likely

0 0.5 1 1.5 2 2.5 3 3.5

# of Responses

## **Comments received:**

#### Response #1:

It is difficult to get an appointment to see the doctor of choice within a reasonable period. Sometimes it is more than two weeks.

## Response #2:

I wanted to see the survey results and found no one had done the survey in February 2016. The survey could be better promoted and encouraged.

#### Response #3:

When my appointment was cancelled it was almost a month before I could get another appointment to see the doctor.

## Response #4:

Never had a problem getting an appointment.

#### Response #5:

Very happy with the service.

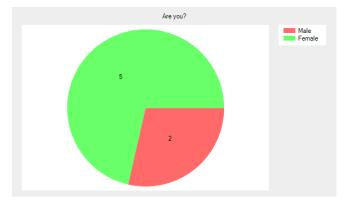
## Response #6:

Incapable of managing the prescription service.

# To ensure that the feedback we receive represents our practice population, please provide the following details.

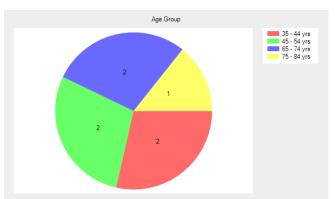
## Are you?

- Male 2 (28.6%).
- Female 5 (71.4%).
- Prefer not to say 0 (0.0%).
- No response 0 (0.0%).



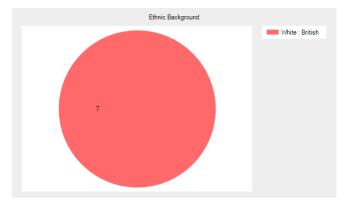
## **Age Group**

- Under 16 0 (0.0%).
- 17 24 yrs 0 (0.0%).
- 25 34 yrs 0 (0.0%).
- 35 44 yrs 2 (28.6%).
- 45 54 yrs 2 (28.6%).
- 55 64 yrs 0 (0.0%).
- 65 74 yrs 2 *(28.6%)*.
- 75 84 yrs 1 (14.3%).
- Over 84 0 (0.0%).
- No response 0 (0.0%).



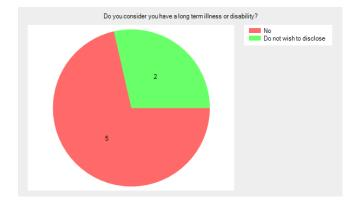
## **Ethnic Background**

- White: British 7 (100.0%).
- White: Irish 0 (0.0%).
- Mixed: White & Black Caribbean -0 (0.0%).
- Mixed: White & Black African -0 (0.0%).
- Mixed: White & Asian 0 (0.0%).
- Asian or British Asian: Indian -0 (0.0%).
- Asian or British Asian : Pakistani -0 (0.0%).
- Asian or British Asian: Bangladeshi 0 (0.0%).
- Black or Black British: Caribbean 0 (0.0%).
- Black or Black British: African 0 (0.0%).
- Other: Chinese 0 (0.0%).
- Other: Other Ethnic Group 0 (0.0%).
- No response 0 (0.0%).



# Do you consider you have a long term illness or disability?

- Yes 0 (0.0%).
- No 5 (71.4%).
- Do not wish to disclose 2 (28.6%).
- No response 0 (0.0%).



## Which surgery do you usually attend?

- Riverside, Bovey Tracey 2 (28.6%).
- Tower House, Chudleigh 5 (71.4%).
- No response 0 (0.0%).

