Friends and Family Test Results – December 2016 The Bovey Tracey and Chudleigh Practice

Don't know
Extremely unlikely
Unlikely
Likely
Extremely likely

O
2
4
6
8
10

of Responses

Comments received:

Response #1:

Some of the staff can be underwelming

Response #2:

Dr Heather was very patient and explained my problem clearly. Easy to book online.

Response #3:

Have always found all staff on reception, nurses and doctors friendly, helpful and professional. I always get an appointment when I need one. I have always been referred to consultants promptly when necessary.

Response #4:

Because of ease of access and friendly staff.

Response #5:

Kind, patient and understanding

Response #6:

Good efficient service

Response #7:

Very good all the time

Response #8:

Always very helpful

Response #9:

All staff are always friendly and professional. Doctors always listen and take concerns seriously. Excellent Doctors. Thank you!

Response #10:

Nice friendly staff and Doctors.

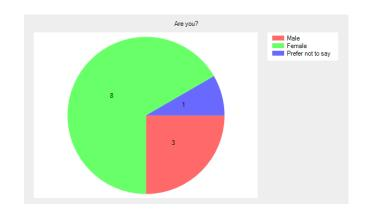
Response #11:

Some good and some bad experiences with care here.

To ensure that the feedback we receive represents our practice population, please provide the following details.

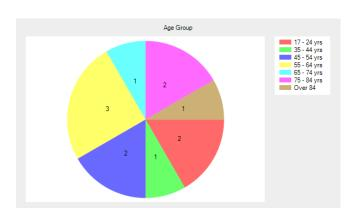
Are you?

- Male **3** (25.0%).
- Female 8 (66.7%).
- Prefer not to say 1 (8.3%).
- No response **0** (0.0%).



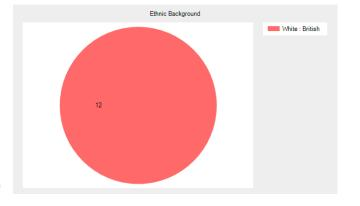
Age Group

- Under 16 **0** (0.0%).
- 17 24 yrs **2** (16.7%).
- 25 34 yrs **0** (0.0%).
- 35 44 yrs **1** (8.3%).
- 45 54 yrs **2** (16.7%).
- 55 64 yrs **3** (25.0%).
- 65 74 yrs **1** (8.3%).
- 75 84 yrs **2** (16.7%).
- Over 84 **1** (8.3%).
- No response **0** (0.0%).



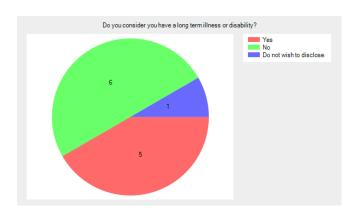
Ethnic Background

- White: British 12 (100.0%).
- White: Irish 0 (0.0%).
- Mixed: White & Black Caribbean 0
 (0.0%).
- Mixed: White & Black African 0 (0.0%).
- Mixed: White & Asian 0 (0.0%).
- Asian or British Asian: Indian 0 (0.0%).
- Asian or British Asian : Pakistani 0 (0.0%).
- Asian or British Asian: Bangladeshi 0 (0.0%).
- Black or Black British: Caribbean 0 (0.0%).
- Black or Black British: African 0 (0.0%).
- Other : Chinese 0 (0.0%).
- Other: Other Ethnic Group 0 (0.0%).
- No response **0** (0.0%).



Do you consider you have a long term illness or disability?

- Yes 5 (41.7%).
- No **6** (50.0%).
- Do not wish to disclose 1 (8.3%).
- No response **0** (0.0%).



Which surgery do you usually attend?

- Riverside, Bovey Tracey **11** (91.7%).
- Tower House, Chudleigh 1 (8.3%).
- No response **0** (0.0%).

