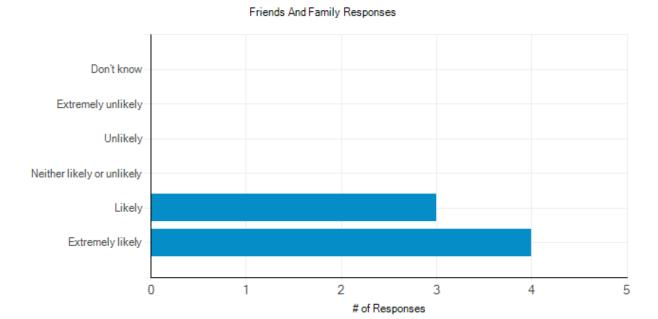
Friends and Family Test Results – February 2020 The Bovey Tracey and Chudleigh Practice



Comments

Response #1:

The GPs that I have seen are patient and are willing to give you their time. They are there to do their job and do it well.

Response #2:

Helpful and efficient service. Friendly GP's and staff. Only criticism there could benefit from more than 1 member of staff on Reception.

Response #3:

Always a friendly face and a pleasant surgery to visit

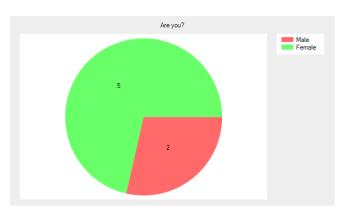
Response #4:

Would be higher if it were easier to see a GP

To ensure that the feedback we receive represents our practice population, please provide the following details.

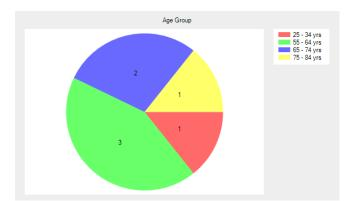
Are you?

- Male 2 (28.6%).
- Female **5** (71.4%).
- Prefer not to say **0** (0.0%).
- No response 0 (0.0%).



Age Group

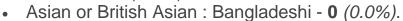
- Under 16 **0** (0.0%).
- 17 24 yrs **0** (0.0%).
- 25 34 yrs 1 (14.3%).
- 35 44 yrs **0** (0.0%).
- 45 54 yrs **0** (0.0%).
- 55 64 yrs **3** (42.9%).
- 65 74 yrs **2** (28.6%).
- 75 84 yrs **1** (14.3%).
- Over 84 **0** (0.0%).
- No response 0 (0.0%).



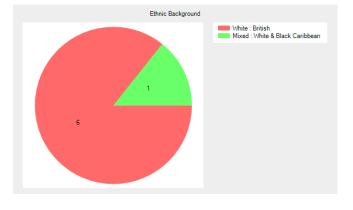
Ethnic Background

- White: British 6 (85.7%).
- White: Irish 0 (0.0%).
- Mixed: White & Black Caribbean - 1 (14.3%).
- Mixed: White & Black African 0 (0.0%).
- Mixed: White & Asian 0 (0.0%).
- Asian or British Asian : Indian 0 (0.0%).



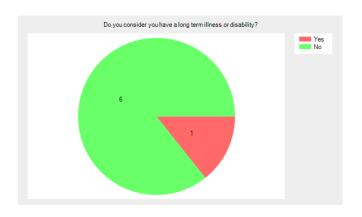


- Black or Black British: Caribbean 0 (0.0%).
- Black or Black British : African **0** (0.0%).
- Other: Chinese 0 (0.0%).
- Other: Other Ethnic Group 0 (0.0%).
- No response **0** (0.0%).



Do you consider you have a long term illness or disability?

- Yes 1 (14.3%).
- No 6 (85.7%).
- Do not wish to disclose **0** (0.0%).
- No response **0** (0.0%).



Which surgery do you usually attend?

- Riverside, Bovey Tracey 6 (85.7%).
- Tower House, Chudleigh 1 (14.3%).
- No response **0** (0.0%).

